
SPICE®

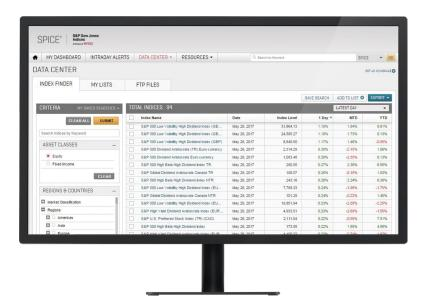
Your Gateway to Index Data



SPICE is a flexible, easy-to-use platform that delivers a wealth of data on more than 400,000 indices. With expanded asset class coverage, new tools and features, and an expanse of current and historical index and constituent data, SPICE is more convenient and powerful than ever.

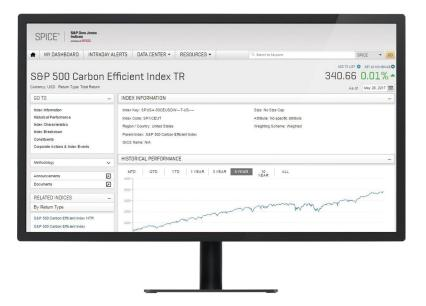
S&P Dow Jones Indices

A Division of S&P Global



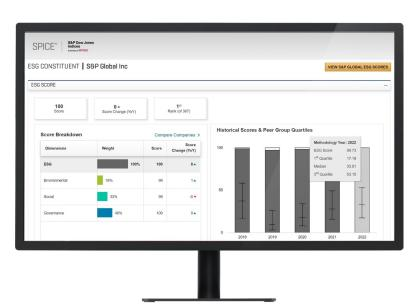
Index Finder lets you pinpoint indices that match your specifications.

- Search our database using detailed criteria for attributes such as asset class, country, region, sector, and size.
- Explore indices within theme-based categories such as ESG, dividends, and factors.
- Refine your results based on keyword.



Index Pages serve up detailed data for ad-hoc analysis or to include in presentations.

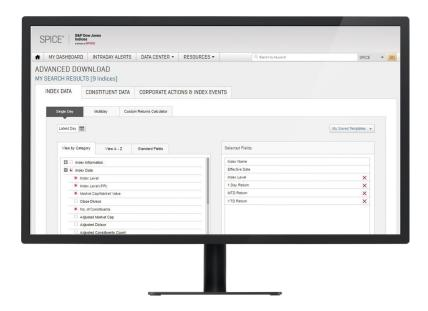
- View historical performance graphs, constituent weights, scores, and upcoming corporate actions.
- Get at-a-glance information about index concentration with country and sector allocation charts.
- Compare the performance of up to five indices across asset classes.
- Access excess return, tracking error, top drawdowns, and more, benchmarked to an index of the user's choice.



Get Insights on ESG Performance SPICE delivers rich ESG data on

indices and companies alike.

- A comprehensive suite of broad based core ESG, clean energy, fossil-fuel-free, and sustainability indices.
- Index-level carbon characteristics, including carbon-to-value-invested, carbon-to-revenue, and more.
- Company-level ESG scores along with ESG dimension-level and criterial-level scores, with the ability to compare multiple companies.
- Industry peer comparisons are available globally, or within an index or country.



Advanced Download lets you export customized reports on one or more indices.

- Download index-level, constituent-level, or corporate action data.
- Easily add and remove fields, or adjust your data frequency and time period.
- Save your report templates and index lists for convenient future access.

Discover a World of Data

Our coverage of the markets is always expanding. Here's a sampling of what you'll find on SPICE.

- S&P 500 index-level data from 1928, constituents from 1964, and adds and drops from 1989.
- The S&P Global BMI family, which includes thousands of indices across developed and emerging markets, with index and constituent data dating back to 1989.
- A full suite of factor indices with more than 20 years of history.

- Risk-control indices including their excess returns and historical exposure levels.
- Multi-asset class indices with component breakdown.
- Commodity indices, including the S&P GSCI and Dow Jones Commodity Index.

Solutions for Every User

If you're a portfolio manager, advisor, analyst, or other investment professional who uses index data or passive products, SPICE can help you with research, reporting, and analysis.



Issuers of ETFs/Passive Investment Products

- Monitor intraday announcements of index-impacting corporate actions.
- Download data for ad-hoc analysis or to include in reports.
- Explore and evaluate indices as the underlying for passive products.



Asset Owners & Consultants

- Discover specialized benchmarks not readily available on vendor platforms.
- Explore and evaluate indices as the basis of passive investments.



Financial Advisors

- Research indices that underlie investment products.
- Download historical returns to determine how indices might perform together in a portfolio.

We also offer special packages for redistributors of our data, and for custom index clients. Contact our Client Services team for more information.

About S&P Dow Jones Indices

At S&P Dow Jones Indices, we provide iconic and innovative index solutions backed by unparalleled expertise across the asset-class spectrum. By bringing transparency to the global capital markets, we empower investors everywhere to make decisions with conviction. We're the largest global resource for index-based concepts, data and research, and home to iconic financial market indicators, such as the S&P 500® and the Dow Jones Industrial Average®. More assets are invested in products based upon our indices than any other index provider in the world. With over USD 8.3 trillion in passively managed assets linked to our indices and over USD 8.4 trillion benchmarked to our indices, our solutions are widely considered essential in tracking market performance, evaluating portfolios, and developing investment strategies.

S&P Dow Jones Indices is a division of S&P Global (NYSE: SPGI). S&P Global is the world's foremost provider of credit ratings, benchmarks, analytics and workflow solutions in the global capital, commodity and automotive markets. With every one of our offerings, we help many of the world's leading organizations navigate the economic landscape so they can plan for tomorrow, today. For more information, visit www.spglobal.com/spdji.

CONTACT US

U.S./Canada

+1-877-325-5415 +1-212-438-7354

Brazil

+52-55-1037-5290

Mexico

+52-55-1037-5290

UK/France/ Germany/Italy/ Netherlands

+44-20-7176-8888

UAE

+971-4-371-7131

South Africa

+44-207-176-8888

Hong Kong SAR, China

+852-2532-8000

Australia

+61-2-9255-9802

China

+86-10-6569-2770

India

+91-22-2272-5312

Japan

+81-3-4550-8564

Korea

+852-2532-8000

Singapore

+852-2532-8000

© 2023 S&P Dow Jones Indices. All rights reserved. Redistribution or reproduction in whole or in part are prohibited without written permission of S&P Dow Jones Indices LLC. S&P, S&P 500, SPX, SPY, The 500, US500, US 30, S&P 100, S&P COMPOSITE 1500, S&P 400, S&P MIDCAP 400, S&P 600, S&P SMALLCAP 600, S&P GIVI, GLOBAL TITANS, DIVIDEND ARISTOCRATS, Select Sector, S&P MAESTRO, S&P PRISM, S&P STRIDE, GICS, SPIVA, SPDR, INDEXOLOGY, iTraxx, iBoxx, ABX, ADBI, CDX, CMBX, LCDX, MBX, MCDX, PRIMEX, TABX, HHPI, IRXX, I-SYND, SOVX, CRITS, CRITR are registered trademarks of S&P Global, Inc. ("S&P Global") or its affiliates; DOW JONES is a registered trademark of Dow Jones Trademark Holdings LLC ("Dow Jones"); and these trademarks have been licensed for use by S&P Dow Jones Indices LLC (or S&P DJI). S&P Dow Jones Indices LLC, Dow Jones, S&P Global and their respective affiliates (collectively, "S&P Dow Jones Indices") makes no representation or warranty, express or implied, as to the ability of any index to accurately represent the asset class or market sector that it purports to represent and S&P Dow Jones Indices and its third party licensors shall have no liability for any errors, omissions, or interruptions of any index or the data included therein. All data and information is provided by S&P DJI "as is". Past performance is not an indication or guarantee of future results. Please see the Performance Disclosure at www.spglobal.com/spdji/en/ disclaimers/#performance-disclosure for more information regarding the inherent limitations associated with back-tested and/or hypothetical performance. This document does not constitute an offer of any services. Except for certain custom index calculation services, all information provided by S&P Dow Jones Indices is general in nature and not tailored to the needs of any person, entity or group of persons. S&P Dow Jones Indices receives compensation in connection with licensing its indices to third parties and providing custom calculation services. It is not possible to invest directly in an index. Exposure to an asset class represented by an index may be available through investable instruments offered by third parties that are based on that index. S&P Dow Jones Indices does not sponsor, endorse, sell, promote or manage any investment fund or other investment product or vehicle that seeks to provide an investment return based on the performance of any Index. S&P Dow Jones Indices LLC is not an investment adviser, commodity trading advisor or tax advisor. S&P Dow Jones Indices makes no representation regarding the advisability of investing in any such investment fund or other investment product or vehicle. S&P Dow Jones Indices keeps certain activities of its business units separate from each other in order to preserve the independence and objectivity of their respective activities. As a result, certain functions of S&P Dow Jones Indices may have information that is not available to other business units. For more information on any of our indices, please visit www.spglobal.com/spdji.